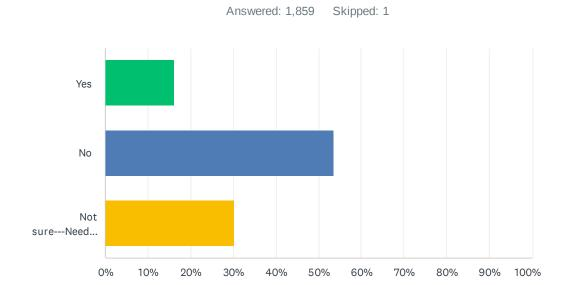
Please Note: We've moved Question 1 to the bottom of this PDF; What State do You Live In. See Pg. 11

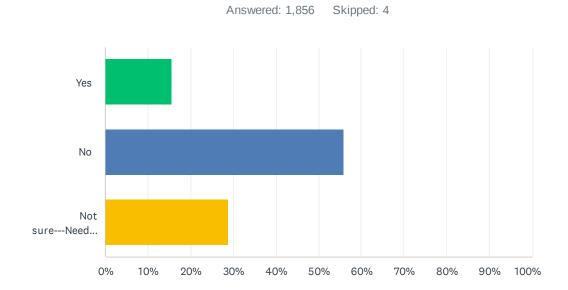
Q2 Do you intend to do Desktop Appraisal Reports?



ANSWER CHOICES	RESPONSES	
Yes	16.19%	301
No	53.52%	995
Not sureNeed more information	30.29%	563
TOTAL	1,8	859



Q3 Do you intend to do Hybrid Appraisal Reports?

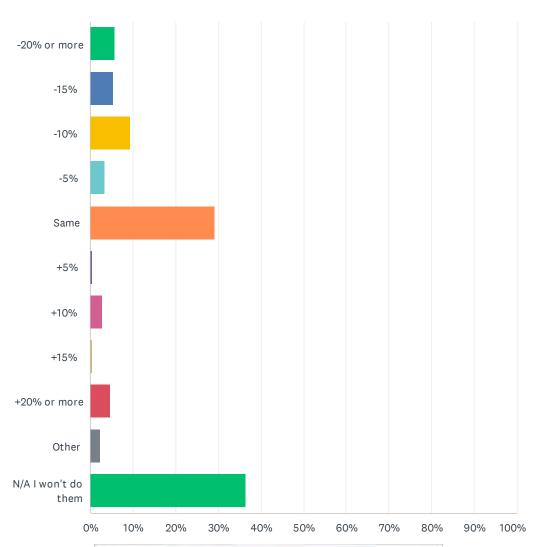


ANSWER CHOICES	RESPONSES	
Yes	15.52%	288
No	55.77%	1,035
Not sureNeed more information	28.72%	533
TOTAL		1,856



Q4 If you will do Desktop Appraisal Reports, indicate your approximate fee relative to your current full 1004 UAD fee.







ANSWER CHOICES	RESPONSES	
-20% or more	5.75%	97
-15%	5.28%	89
-10%	9.37%	158
-5%	3.38%	57
Same	29.24%	493
+5%	0.42%	7
+10%	2.79%	47
+15%	0.42%	7
+20% or more	4.69%	79
Other	2.31%	39
N/A I won't do them	36.36%	613
TOTAL		1,686

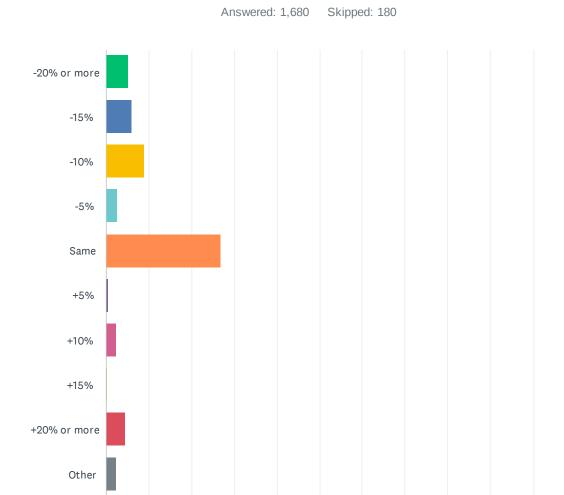


N/A I won't do

them

100%

Q5 If you will do Hybrid Appraisal Reports, indicate your approximate fee relative to your current Full 1004 UAD fee.





ANSWER CHOICES	RESPONSES	
-20% or more	5.12%	86
-15%	6.01%	101
-10%	8.87%	149
-5%	2.56%	43
Same	26.79%	450
+5%	0.36%	6
+10%	2.44%	41
+15%	0.24%	4
+20% or more	4.40%	74
Other	2.38%	40
N/A I won't do them	40.83%	686
TOTAL		1,680

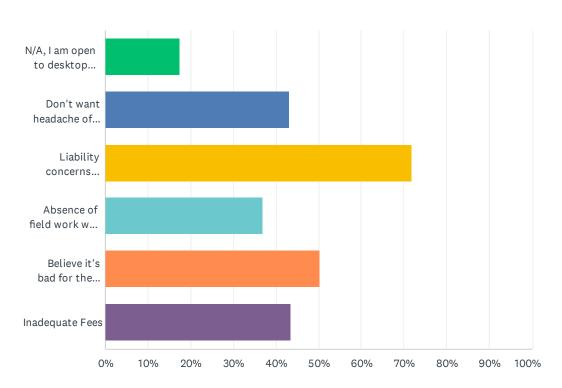


Serving Appraisers for Over 20 Years

OREP Insurance Services, LLC | Calif. Lic. #0K99465

Q6 If you are not willing to do Desktop Appraisal Reports, why not?



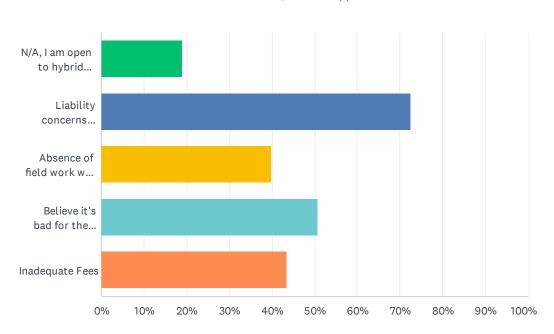


ANSWER CHOICES	RESPONSES	6
N/A, I am open to desktop appraisal assignments	17.55%	301
Don't want headache of dealing with buyers, sellers, realtors to collect my data	43.09%	739
Liability concerns related to incomplete or inaccurate data from other parties	71.84%	1,232
Absence of field work will compromise my geographic competency	36.91%	633
Believe it's bad for the profession	50.32%	863
Inadequate Fees	43.50%	746
Total Respondents: 1,715		



Q7 If you are not willing to do Hybrid Appraisal Reports, why not?





ANSWER CHOICES	RESPONSE	s
N/A, I am open to hybrid appraisal assignments	18.94%	324
Liability concerns related to incomplete or inaccurate data from other parties	72.53%	1,241
Absence of field work will compromise my geographic competency	39.92%	683
Believe it's bad for the profession	50.73%	868
Inadequate Fees	43.54%	745
Total Respondents: 1,711		



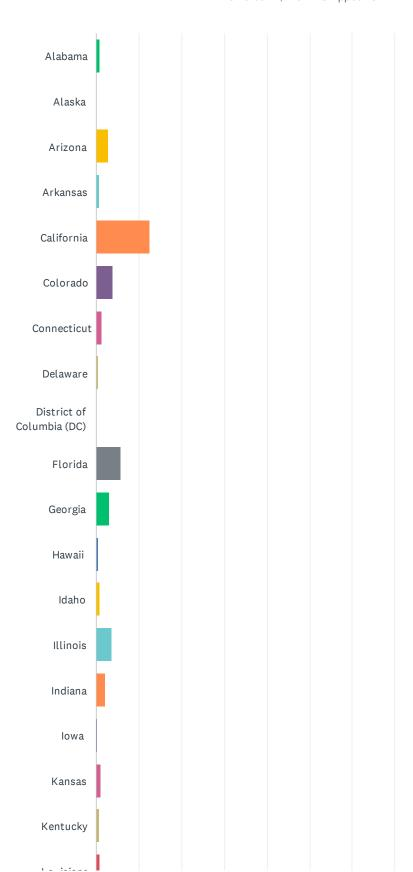
Q8 Optional: Leave a comment summarizing your thoughts on Desktop and Hybrid Appraisals here:


Answered: 910 Skipped: 950

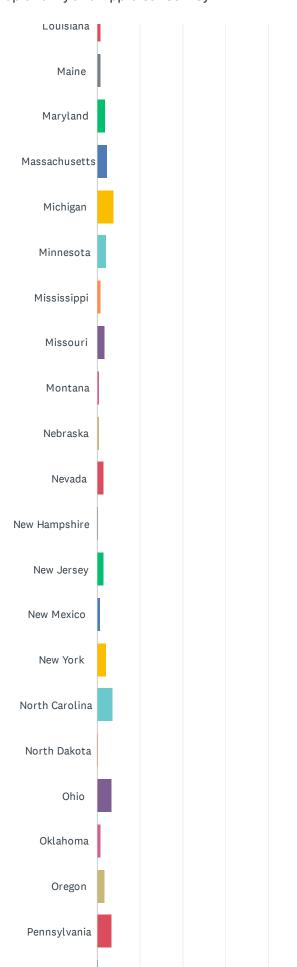



Q1 What state do you reside in?

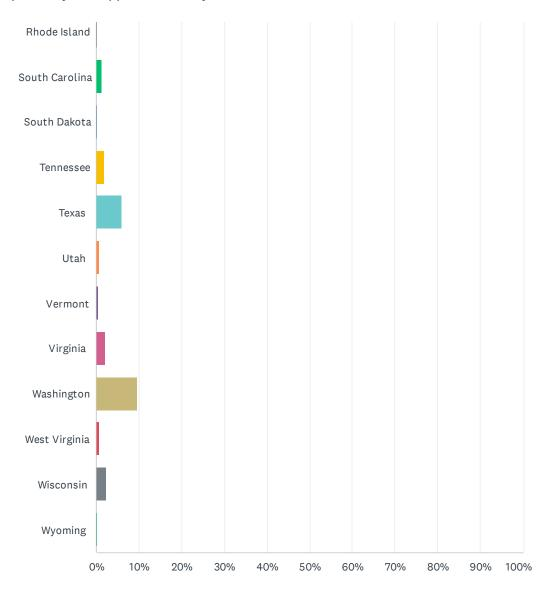
Answered: 1,778 Skipped: 82













ANSWER CHOICES	RESPONSES	
Alabama	0.90%	16
Alaska	0.06%	1
Arizona	2.81%	50
Arkansas	0.62%	11
California	12.49%	222
Colorado	3.77%	67
Connecticut	1.29%	23
Delaware	0.34%	6
District of Columbia (DC)	0.06%	1
Florida	5.79%	103
Georgia	2.98%	53
Hawaii	0.34%	6
Idaho	0.79%	14
Illinois	3.54%	63
Indiana	2.14%	38
Iowa	0.28%	5
Kansas	1.07%	19
Kentucky	0.56%	10
Louisiana	0.96%	17
Maine	0.79%	14
Maryland	1.86%	33
Massachusetts	2.42%	43
Michigan	3.94%	70
Minnesota	2.08%	37
Mississippi	0.90%	16
Missouri	1.63%	29
Montana	0.51%	9
Nebraska	0.51%	9
Nevada	1.46%	26
New Hampshire	0.22%	4
New Jersey	1.52%	27
New Mexico	0.56%	10

North Carolina 3.60% 68 North Dakota 0.11% 2 Ohio 3.49% 62 Oklahoma 0.96% 17 Oregon 1.80% 32 Pennsylvania 3.43% 61 Rhode Island 0.22% 4 South Carolina 1.24% 22 South Dakota 0.17% 3 Tennessee 1.91% 34 Texas 6.07% 128 Vermont 0.67% 12 Vermont 0.34% 6 Virginia 2.08% 37 Washington 9.56% 170 West Virginia 0.56% 10 Wisconsin 2.31% 4 Wyoming 0.22% 4 TOTAL 1,778L 1,778L	New York	2.08%	37
Ohio 3.49% 62 Oklahoma 0.96% 17 Oregon 1.80% 32 Pennsylvania 3.43% 61 Rhode Island 0.22% 4 South Carolina 1.24% 22 South Dakota 0.17% 3 Tennessee 1.91% 34 Utah 0.67% 12 Vermont 0.34% 6 Virginia 2.08% 37 Washington 9.56% 170 West Virginia 0.56% 10 Wisconsin 2.31% 44 Wyoning 0.22% 4	North Carolina	3.60%	64
Oklahoma 0.96% 17 Oregon 1.80% 32 Pennsylvania 3.43% 61 Rhode Island 0.22% 4 South Carolina 1.24% 22 South Dakota 0.17% 3 Tennessee 1.91% 34 Utah 0.67% 128 Vermont 0.34% 6 Virginia 2.08% 37 Washington 9.56% 170 West Virginia 0.56% 10 Wisconsin 2.31% 41 Wyoning 0.22% 4	North Dakota	0.11%	2
Oregon 1.80% 32 Pennsylvania 3.43% 61 Rhode Island 0.22% 4 South Carolina 1.24% 22 South Dakota 0.17% 3 Tennessee 1.91% 34 Utah 0.67% 108 Vermont 0.34% 6 Virginia 2.08% 37 Washington 9.56% 170 West Virginia 0.56% 10 Wisconsin 2.31% 41 Wyoming 0.22% 4	Ohio	3.49%	62
Pennsylvania 3.43% 61 Rhode Island 0.22% 4 South Carolina 1.24% 22 South Dakota 0.17% 3 Tennessee 1.91% 34 Texas 6.07% 108 Utah 0.67% 12 Vermont 0.34% 6 Virginia 2.08% 37 Washington 9.56% 170 West Virginia 0.56% 10 Wisconsin 2.31% 41 Wyoming 0.22% 4	Oklahoma	0.96%	17
Rhode Island 0.22% 4 South Carolina 1.24% 22 South Dakota 0.17% 3 Tennessee 1.91% 34 Texas 6.07% 108 Utah 0.67% 12 Vermont 0.34% 6 Virginia 2.08% 37 Washington 9.56% 170 West Virginia 0.56% 10 Wisconsin 2.31% 41 Wyoming 0.22% 4	Oregon	1.80%	32
South Carolina 1.24% 22 South Dakota 0.17% 3 Tennessee 1.91% 34 Texas 6.07% 108 Utah 0.67% 12 Vermont 0.34% 6 Virginia 2.08% 37 Washington 9.56% 170 West Virginia 0.56% 10 Wisconsin 2.31% 41 Wyoming 0.22% 4	Pennsylvania	3.43%	61
South Dakota 0.17% 3 Tennessee 1.91% 34 Texas 6.07% 108 Utah 0.67% 12 Vermont 0.34% 6 Virginia 2.08% 37 Washington 9.56% 170 West Virginia 0.56% 10 Wisconsin 2.31% 41 Wyoming 0.22% 4	Rhode Island	0.22%	4
Tennessee 1.91% 34 Texas 6.07% 108 Utah 0.67% 12 Vermont 0.34% 6 Virginia 2.08% 37 Washington 9.56% 170 West Virginia 0.56% 10 Wisconsin 2.31% 41 Wyoming 0.22% 4	South Carolina	1.24%	22
Texas 6.07% 108 Utah 0.67% 12 Vermont 0.34% 6 Virginia 2.08% 37 Washington 9.56% 170 West Virginia 0.56% 10 Wisconsin 2.31% 41 Wyoming 0.22% 4	South Dakota	0.17%	3
Utah 0.67% 12 Vermont 0.34% 6 Virginia 2.08% 37 Washington 9.56% 170 West Virginia 0.56% 10 Wisconsin 2.31% 41 Wyoming 0.22% 4	Tennessee	1.91%	34
Vermont 0.34% 6 Virginia 2.08% 37 Washington 9.56% 170 West Virginia 0.56% 10 Wisconsin 2.31% 41 Wyoming 0.22% 4	Texas	6.07%	108
Virginia 2.08% 37 Washington 9.56% 170 West Virginia 0.56% 10 Wisconsin 2.31% 41 Wyoming 0.22% 4	Utah	0.67%	12
Washington 9.56% 170 West Virginia 0.56% 10 Wisconsin 2.31% 41 Wyoming 0.22% 4	Vermont	0.34%	6
West Virginia 0.56% 10 Wisconsin 2.31% 41 Wyoming 0.22% 4	Virginia	2.08%	37
Wisconsin 2.31% 41 Wyoming 0.22% 4	Washington	9.56%	170
Wyoming 0.22% 4	West Virginia	0.56%	10
Try on ming	Wisconsin	2.31%	41
TOTAL 1,778	Wyoming	0.22%	4
	TOTAL		1,778



